# Virtual Medical Conferences

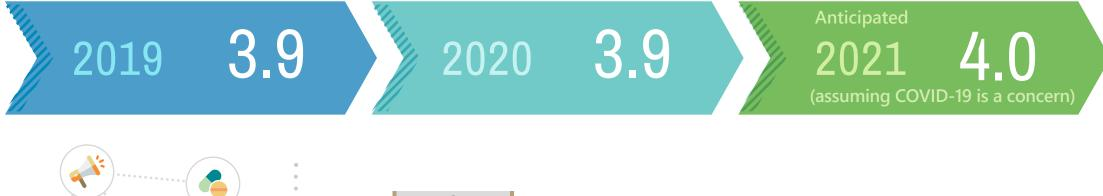
# **Promoting Your Brand** to a Digital Audience

We asked 90 physician specialists in Canada about their experiences attending virtual medical conferences in 2020 and their plans for 2021.

### **Despite going virtual, medical** conferences remain as important as ever

Physicians don't plan on changing the number of conferences they attend despite the increased prevalence of virtual conferences.

#### **Conferences attended in a single year (per physician)**





If the spread of the COVID-19 pandemic is controlled, 56% of

## conference participation in 2021 will be virtual

# **Engaging physicians in the virtual** format presents unique challenges

Specialists spend nearly 9 hours on average per virtual conference.



Only 30% visited a virtual exhibit in 2020



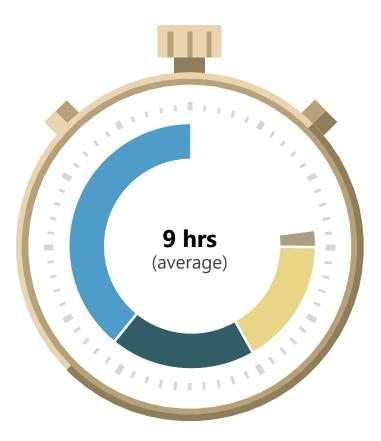
Satisfaction with the virtual exhibits from 2020 is low (8% completely satisfied)

Key speakers and discussion 4 hrs 30 min

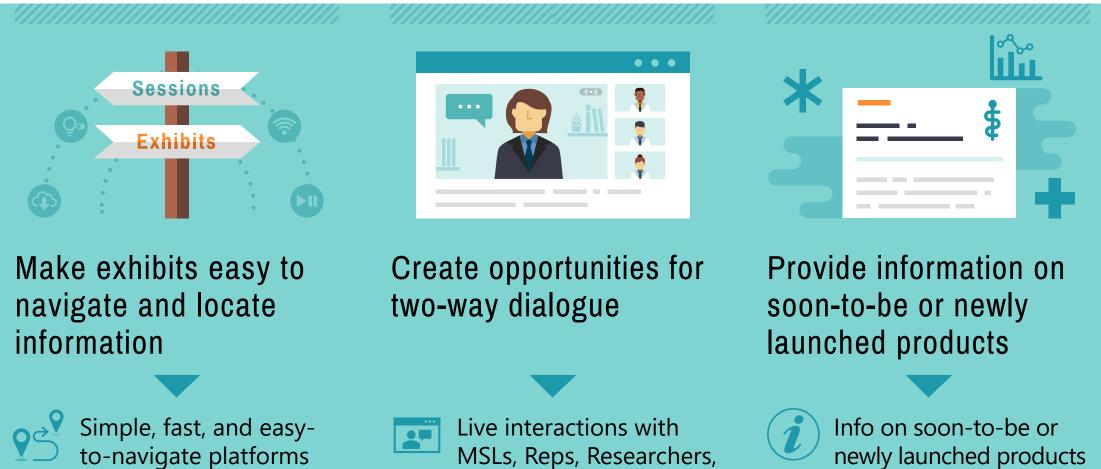
Continuing medical education 2 hrs 30 min

Posters, abstracts, networking and follow-ups 2 hrs

Virtual Exhibits 28 min



# How to engage physicians in a virtual exhibit, with top suggestions from virtual conference attendees



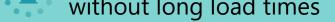


Technically sound

MSLs, Reps, Researchers, or KOLs

Extended Q&A sessions

Access to clinical trial





Data based on a survey of n=90 Canadian Dermatologist, Rheumatologist, Onc/Hemonc physicians. Physicians must have attended at least 1 conference in 2020 and spend 50% or more of their time in direct patient care. January 2021.

Copyright © 2021 MD Analytics Inc. MD Analytics is a registered trademark of MD Analytics Inc. All rights reserved. MD Analytics Inc. has independently sponsored and conducted this research, contact your MD Analytics representative to schedule a complimentary report presentation. To obtain media disclosures for this research, please visit www.mdanalytics.com/contact-us and guote 21075 in your request.

